

Mazak Optonics Corporation's newly expanded North American headquarters in Elgin, IL feature a new auditorium, increased capacity for parts and customer service support, and a new research and development center.



# MAZAK GLOBAL OVERVIEW

#### YAMAZAKI MAZAK

Yamazaki Mazak was established in 1919. Today it is one of the world's largest manufacturers of machine tools. Mazak produces systems for the precision manufacturing of metal parts including laser-cutting machines, CNC turning centers, horizontal and vertical machining centers, multi-tasking machining centers, turnkey cells and software solutions to help customers achieve lean, efficient manufacturing operations. Developing unique products that realize unsurpassed productivity and have established 85 Technology and Technical Centers all over the world to provide total solutions and extensive service support.



Yamazaki Mazak Minokamo Plant 1 in Gifu-Prefecture, Japan is the primary manufacturing plant for Mazak laser-cutting machines.

#### MAZAK OPTONICS LASER TECHNOLOGY

Mazak Optonics offers a comprehensive range of 2D and 3D lasercutting machine models. This innovative range of products enables Mazak to better meet fabricators specific laser application needs. As a leader in laser technology, Mazak can significantly improve production efficiency, competitive positioning and profitability. Mazak utilizes innovative engineering and intelligent automation to simplify operations and deliver more consistent machine performance. Mazak Optonics supports the North American installation base from the North American headquarters in Elgin, IL.



Mazak Corporation's Headquarters for the Americas, Manufacturing Plant and Technology Center in Florence, KY.

### TABLE OF CONTENTS

| 4  | MAZAK CUSTOMER SUPPORT |
|----|------------------------|
| 5  | INTELLIGENT TECHNOLOGY |
| 6  | OPTIPLEX NEO           |
| 8  | FT-150 FIBER           |
| 10 | FG-220                 |
| 12 | FG-400 NEO             |
| 14 | AUTOMATION SOLUTIONS   |

MAZAK HAS BEEN MANUFACTURING
MACHINE TOOLS FOR OVER 100
YEARS AND HAS BEEN BUILDING
LASER SOLUTIONS FOR THE NORTH
AMERICAN MARKET FOR OVER 30
YEARS. WE ARE COMMITTED TO
PROVIDING OUR CUSTOMERS WITH
THE HIGHEST QUALITY TECHNOLOGY.

WE INVITE YOU TO DISCOVER MORE WITH MAZAK.

### CUSTOMER SUPPORT

#### **COMPREHENSIVE CUSTOMER SUPPORT**

#### Post-sale support is what matters most

Mazak's customer service goal is to maximize the performance of customers' laser-cutting machines to help make them successful and lifelong partners.

While laser-cutting technology is robust, if the need for laser machine service arises, having immediate customer support is a must.

Partnering with a laser manufacturer that can provide reliable and responsive customer support will help ensure fabricators have successful laser operations for the long run.

#### **ORANGE SUPPORT MOBILE APP**

# The Mazak laser service phone app that enhances customer experience

- Remote video capabilities offer more efficient service support allowing technicians to physically see the operator's concern without the need to travel on-site.
- Enhances tracking of support requests, improves customer experience and reduces total time from issue to resolution.
- Support requests through Orange Support are linked to Call Log System, prioritizing customer cases accordingly.
- Enables access to machine information through QR code on the machine or through serial number look-up including machine details and warranty information.
- Access to "How To" maintenance videos.

#### **TECHNICAL SUPPORT CALL CENTER**

#### Assistance is just a phone call or email away

- Live operator answers call center requests.
- New digital technology enables prioritization.
- Phone support engineers often assist customers to resolve issues without dispatching a technician.

#### LOCALIZED SERVICE SUPPORT

#### Accessible highly skilled service engineers

- Mazak continues to increase and strategically place engineers near customers and major airports.
- Service engineers have multiple years of Mazak laser experience translating to more efficient service.

#### RAPID RESPONDER

#### Prepared to help at a moment's notice

- An unscheduled technician is available for dispatch when situations occur after scheduling.
- Until dispatched, this engineer provides additional support to the technical support call center.

#### **PARTS SUPPORT**

#### Readily available parts locally and abroad

- \$9+ million of spare parts inventory in the newly expanded 10,000 sq. ft. parts department at Elgin, IL headquarters.
- Access to international inventory from World Parts Center.
- Guaranteed lifetime parts support on every Mazak laser.



The Orange Support app offers Mazak laser customers access to remote video capabilities, support requests, how-to videos, and more.



People make the difference. That's why Mazak is committed to building a team of experts to better support customers in every way possible.

Mazak exclusive engineered Multi-Control Torch plus integrated Intelligent Functions offer innovation, performance, and automation. This combination offers reliable, high performance laser-cutting



#### **INTELLIGENT FUNCTIONS IMPROVE EASE** OF OPERATION AND MACHINE EFFICIENCY

#### **Intelligent Setup Functions**

Functions that are automatically performed to improve ease of operation and reduce setup time.



**Auto Nozzle Changing** 



**Auto Focus Positioning** 



**Focus Detection** 



**Beam Diameter Control** 



**Auto Profiler Calibration** 



Auto Nozzle Cleaning

### **Intelligent Monitoring Functions**

Sensors in the torch monitor piercing and cutting operations to increase throughput and enhance part quality.



**Pierce Detection** 



**Plasma Detection** 



**Burn Detection** 



**Protection Window Sensing** 

#### **Intelligent Cutting Functions**

Cutting tactics that improve quality and processing efficiency.



Flash Cut



ne Power Ramping

Auto Nozzle Changing reduces operator errors, improves consistency of operation and lowers operator dependency.





Pierce Detection senses when the pierce breaks through the material compared to a programmed pierce that would include added time to account for variations in the process.

Auto Focus Calibration eliminates the need to have the operator measure, adjust, and set the focal distance by automating the process.





Flash Cut strategies synchronize turning the laser ON / OFF with axis movement to increase throughput.



# OPTIPLEX NEO

# Watch the OPTIPLEX 4220 NEO Demo Video





The OPTIPLEX NEO is flexible in size and power range. Featuring MAZATROL SmoothLx, NEO is designed for high performance throughput.

#### **OPTIPLEX 3015 AND 4220 NEO**

# The laser-cutting machine that offers high power with maximum control


The OPTIPLEX NEO is a 2D flying optics laser-cutting system that provides complete control and high efficiency to deliver high performance for all fabrication job shops and production environments. *Available in 4.0kW to 20.0kW power ranges*.

► The high power OPTIPLEX NEO is equipped with beam shape and beam diameter control that is automatically adjusted to optimally cut various materials.

- ► Equipped with large front and side access doors for ease of operation, making loading material and unloading finished parts easier.
- OPTIPLEX NEO is equipped with a nozzle changer, nozzle centering camera, and other intelligent functions. Camera assisted part nesting is optional.
- ► The MAZATROL SmoothLx control features a large 21.5" screen and touch panel that rotates, giving operators flexibility to work at the front or side of the machine. Dual monitors allow multiple applications to run simultaneously.

| M. J.I                   |                          | OPTIDLEY 0045 | NEO    |                      | OPTIDLEY 4000 | NEO    |
|--------------------------|--------------------------|---------------|--------|----------------------|---------------|--------|
| Model                    | OPTIPLEX 3015 NEO        |               |        | OPTIPLEX 4220 NEO    |               |        |
| Table Size               | 3015 x 1525 mm           |               |        | 4120 x 2050 mm       |               |        |
| Machine Unit Weight      | 24,200 lbs. (15.0kW)     |               | κW)    | 49,824 lbs. (20.0kW) |               |        |
| Watts                    |                          | 4.0kW         | 7.0kW  | 10.0kW               | 15.0kW        | 20.0kW |
| Thickness*               | Mild Steel (02)          | 1.000"        | 1.000" | 1.000"               | 1.250"        | 1.250" |
|                          | Mild Steel (N2)          | 0.250"        | 0.375" | 0.500"               | 0.625"        | 1.000" |
|                          | Mild Steel (HP Air)      | 0.135"        | 0.375" | 0.375"               | 0.500"        | 0.500" |
|                          | Stainless Steel (N2)     | 0.625"        | 1.000" | 1.250"               | 2.000"        | 2.000" |
|                          | Stainless Steel (HP Air) | 0.380"        | 0.630" | 1.250"               | 1.750"        | 1.750" |
|                          | Aluminum (N2)            | 0.630"        | 0.750" | 1.250"               | 2.000"        | 2.000" |
|                          | Aluminum (HP Air)        | 0.630"        | 0.750" | 1.250"               | 1.750"        | 1.750" |
| Positioning System       |                          |               |        | Encoder, Semi-clo    | osed Loop     |        |
| Positioning Accuracy X-Y |                          |               |        | +0.002"/19           | 9.69"         |        |
| Repeatability            |                          |               |        | +/-0.001             | 2"            |        |
| CNC                      |                          |               |        | MAZATROL S           | moothLx       |        |

<sup>\*</sup>Actual cutting performance is based on various parameters including the specific type and quality of material, assist gas and cutting speed.



### FT-150 FIBER

Watch the FT-150 Demo Video





The FT-150 FIBER is designed for high-speed cutting and reduced non-cutting process cycle times. The result is superior productivity with high throughput.

- ► FT-150 FIBER delivers high-speed and high-productivity for small to medium diameter tube production.
- Proprietary U-Axis enables impressive cutting speeds and superior part accuracy through a wide range of applications.
- ► This fiber tube laser utilizes a 2.5D cutting head with focus detection. The programmable angle of the B-Axis enables bevel cutting of the material thickness and improves welding, multi-tube assembly, fit and finish.
- Equipped with a standard 6.5 meter bundle loader.
- Optional extrusion tapping is a value added process that utilizes a rotary spindle and eight tool positions. Any tool position can be deployed for direct tapping or combined with extrusion, providing proper thread depth.
- ▶ Optional spatter guard protects the internal tube surfaces from cutting debris and reduces secondary operations.
- ▶ Optional weld seam detection camera orients the workpiece for proper geometry orientation.

| Model                     |                 | FT-150 FIBER                             |  |
|---------------------------|-----------------|--|--|
| Standard diameter         |                 | 6" round/ 4.92" square                   |  |
| Material Weight (8M feed) |                 | 396 lbs.                                 |  |
| Material Length           |                 | 6.5M - 255" (8M - 315" optional)         |  |
| Machine Unit W            | eight //        | 54,800 lbs.                              |  |
| Watts                     |                 | 3.0kW                                    |  |
| Thickness*                | Mild Steel      | 0.250"                                   |  |
|                           | Stainless Steel | 0.250"                                   |  |
|                           | Aluminum        | 0.250"                                   |  |
| Positioning System        |                 | Rack and pinion                          |  |
| Positioning Accuracy      |                 | Y/Z +0.0004"/19.7" X/U<br>+0.0020"/19.7" |  |
| CNC                       |                 | Mazak FX                                 |  |

\*Actual cutting performance is based on various parameters including the specific type and quality of material, assist gas and cutting speed.



## FG-220

### Watch the FG-220 Demo Video





#### **FG-220**

#### Solid state tube-cutting technology

The FG-220 utilizes solid state laser technology and a rugged four-chuck construction to offer high precision and game changing flexibility to a wide range of applications.

- Multi-axis capabilities enable fabricators to cut a much wider range of structural material not possible on 2D configurations.
- ► Featuring a high precision 6-axis laser that cuts round, square, rectangular, triangular, I and H beams, C-channel, angle iron and other user-defined shapes.
- Cut at any desired angle for weld prep, plus achieve the highest accuracy for easy fit-up assemblies.
- Optional productivity enhancements include tapping unit, touch probe, and seam detection.

| Model                  |                 | FG-220  |  |
|------------------------|-----------------|---|--|
| Standard diameter      |                 | 0.79" to 8.60" round<br>0.79" to 6.00" square |  |
| Material Weight        | (8M feed)       | 794 lbs.                                      |  |
| <b>Material Length</b> |                 | 6M - 246", 8M - 321", 12M - 486"              |  |
| Machine Unit We        | eight           | 73,194 lbs 8M-8M 4.0 kW                       |  |
| Watts                  |                 | 4.0kW   |  |
| Thickness*             | Mild Steel      | 0.750"  |  |
|                        | Stainless Steel | 0.500"  |  |
|                        | Aluminum        | 0.500"  |  |
| Positioning System     |                 | Rack and pinion, ball screw                   |  |
| Positioning Accuracy   |                 | Y/Z +0.0004"/19.7"<br>X/U/V +0.0020"/19.7"    |  |
| CNC                    |                 | Mazak FX                                      |  |

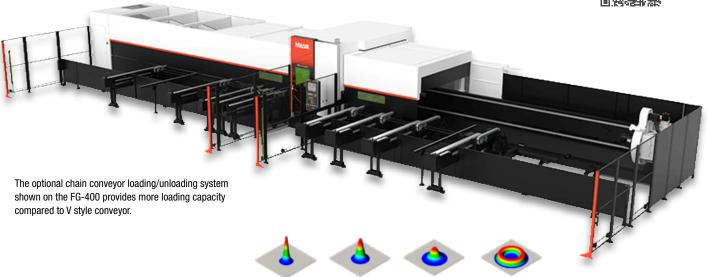
<sup>\*</sup>Actual cutting performance is based on various parameters including the specific type and quality of material, assist gas and cutting speed.



# FG-400 NEO

# Watch the FG-400 NEO Demo Video





#### **FG-400 NEO**


# Solid state tube-cutting technology with beam control

The FG-400 NEO utilizes solid state laser technology and a rugged four-chuck work support system that extends the machine's capability while preventing material distortion. The machine's construction enables high-accuracy cutting of heavier materials while providing flexibility to a wide range of applications.

- Multi-axis capabilities enable fabricators to cut a much wider range of structural material not possible on 2D configurations.
- ► Featuring a high precision 6-axis laser that cuts round, square, rectangular, triangular, I and H beams, C-channel, angle iron and other user-defined shapes.
- Cut at any desired angle for weld prep, plus achieve the highest accuracy for easy fit-up assemblies.
- Proprietary beam shape and diameter technology that allows more control during the cutting process on various materials, features and thicknesses.
- Optional productivity enhancements include tapping unit, touch probe, seam detection, customized chain conveyor system, flat bar handling unit with automatic workpiece measurement function.

| Model              |                 | FG-400   |  |
|--------------------|-----------------|--|--|
| Standard diameter  |                 | 0.79" to 16.00" round<br>0.79" to 12.00" square  |  |
| Material Weight    | t (8M feed)     | 1763 lbs.  |  |
| Material Length    | 1               | 6M - 236", 8M - 314",<br>12M - 480", 15M - 590"  |  |
| Machine Unit W     | /eight          | 84,878 lbs 8M-8M 4.0 kW  |  |
| Watts              |                 | 4.0kW  |  |
| Thickness*         | Mild Steel      | 0.750"   |  |
|                    | Stainless Steel | 0.500"   |  |
|                    | Aluminum        | 0.500"   |  |
| Positioning System |                 | Rack and pinion, ball screw  |  |
| Positioning Acc    | euracy          | X/X2/X3-axis: ±0.05/500 mm<br>(±0.0020/19.69 in)Y/Z-axis:<br>±0.01/500 mm (±0.0004/19.69 in) |  |
| CNC                |                 | Mazak FX   |  |

<sup>\*</sup>Actual cutting performance is based on various parameters including the specific type and quality of material, assist gas and cutting speed.



# ADVANCED AUTOMATION

View Automation Option Videos



# MATERIAL AUTOMATION SYSTEMS WILL EXTEND THE THROUGHPUT CAPACITY OF LASER-CUTTING MACHINES

Automation systems provide the ability to flex capacity through lights-out operation, without the burden of adding manpower.

Mazak was the first manufacturer to introduce laser-cutting machines into a Flexible Manufacturing System (FMS). Today Mazak offers the following range of automation solutions:

- QUICK CELL Compact Load/Unload Systems
- ► EXTENSIBLE MANUFACTURING CELL
- M-SERIES Automation Systems
- K-SERIES Automation Systems
- ► C-SERIES Automation Systems
- LASER FLEX Modular Automation Systems
- AUTOMATED STORAGE/RETRIEVAL
- SORTEK Multi-functional Sorting System
- SMART CELL Robotic Sorting System



Mazak automation can be designed to incorporate part sorting systems to separate parts and automatically load them onto pallets in production environments.

#### **EXAMPLES OF MAZAK AUTOMATION SOLUTIONS**





CSL 3015 ONE LASER (LUL - LATERAL)



LF 3015 ONE LASER + ONE TOWER



MDT 3015 TWO LASERS + TWO TOWERS + UL CART



#### www.mazakoptonics.com

2725 Galvin Court, Elgin, Illinois 60124 | 847.252.4500



- Specifications are subject to change without notice.
   This product is subject to all applicable export control laws and regulations.
- The accuracy data and other data presented in this catalog were obtained under specific conditions. They may not be duplicated under different conditions. (room temperature, workpiece materials, tool material, cutting conditions, etc.)
- Unauthorized copying of this catalog is prohibited.